

NHS Login is a service that has been created by the NHS to allow you to securely access multiple digital health and care services with 1 username and password.

The first time you set up your NHS login, you will need to prove who you are. This is so we can securely connect your 'MyWay Diabetes' account to your NHS record.

## How do I register for NHS Login?

You can register for NHS login through MyWay Diabetes by <u>clicking here</u>.

## How do I set up my NHS login?


You can set up your NHS login (username and password) using your email address and mobile phone number. The video here takes you through the NHS Login registration steps or follow our guide below:





# **Enter your email address**







## Create a password





After creating your password, you will receive an email asking you to confirm your email address. You will then be prompted to enter your mobile number and enter the security code your receive through text.

# **Upload ID**



To do this you will need to send a picture of some photo ID as seen below:

Cho	ose the I.D. you want to use
$\circ$	Passport
0	UK driving licence (full or provisional)
0	European driving licence (full)
	You will need to send 2 photos - 1 of the front and 1 of the back
0	European national identity card
	You will need to send 2 photos - 1 of the front and 1 of the back
C	ontinue



## There are a few ways of doing this. If you have signed up for 'Online Services' through your

How to prove who you are

GP surgery, you can prove who you are by entering the 3 registration codes you were given.

registration details) you can prove who you are using 1 of the following: UK or European driving licence

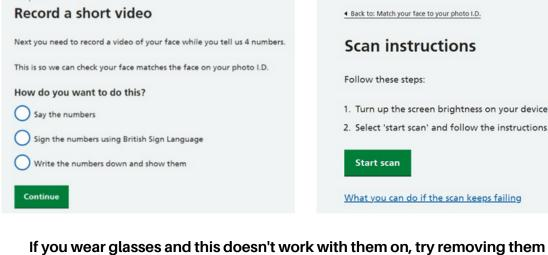
If you have not signed up for your GP surgery's online services (or you do not have the

- **Passport** European national identity card
- Matching you to your chosen form of ID can be done in 2 ways, you can either choose to have

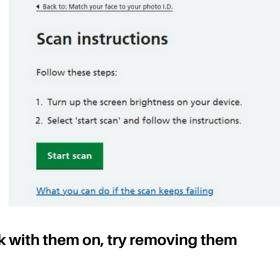
your face scanned through your phone/computer camera, or you can record a video.

## Step 2 of 3

A) Recording a video:



B) Face scan:



## You will then be asked to enter the following details so you can be matched with your

Match you with your NHS Record

NHS records:

Date of birth Postcode

Full name

- NHS number (this isn't essential, however, it can help the verification process if you
- can enter it)



## Wait for email confirmation

Once the checks have been completed, you will receive an email telling you whether

your NHS registration has been approved. This can take up to 2 hours but usually comes through quicker. Once your NHS Login has been set up, you can log in to your

MyWay Diabetes account using your NHS login username and password.